



# **SOLAR PREMIUM LINE FLOODED**

**SPRE 06 415** 

MARINE

GOLF

INDUSTRIAL

TO APP

SPECIAL APPLICATIONS SOLAR

1900 CYCLES @ 50 % DOD

# TRULY DEEP CYCLE - 8 YEARS LIFE BASED ON IEC 61427

- BCI Group 903, 6V
- Reserve Capacity [Ah@20hr rate]: 377
- Reserve Capacity [Ah@100hr rate]: 415
- Energy [kWh]: 2.50
- Weight: 118 lbs.
- Length: 11.67 in (296 mm)
- Width: 6.95 in (177 mm)
- Height: 17.56 in (446 mm)
- LT
- BAYONET / SINGLE POINT









**AUTHORIZED DEALER** 

## Premium Line Flooded

Renewable energy applications operate under challenging conditions such as fluctuating or extreme temperatures, remote locations and the intermittent nature of solar and wind power generation. Designed to deliver long battery life, Trojan Battery's Solar Premium Line of flooded deep-cycle batteries is specifically engineered to withstand the rigorous conditions of renewable energy applications. The Solar Premium Line incorporates advanced battery features such as Trojan's DuraGrid™, MaxGuard® XL separator and Alpha Plus® Paste technologies that provide superior performance, rugged durability and exceptional long life. In addition, Trojan has addressed the issue of partial state of charge (PSOC) by introducing our proprietary new technology, Smart Carbon™, to our Solar Premium Line of deep-cycle batteries. Trojan's product strategy is focused on one simple objective – manufacture the highest quality battery available in the industry, which is why Trojan's Solar Premium Line is tested to IEC standards.



## DATA SHEET

MODEL SPRE 06 415

VOLTAGE 6V

CAPACITY 415Ah @ 100Hr

MATERIAL Polypropylene

BATTERY TYPE Deep Cycle Flooded / Wet Lead Acid Battery





\*Polyon™ Case

## **PRODUCT + PHYSICAL SPECIFICATIONS**

BCI Group Size		Туре	Voltage	Cell(s)	Terminal Type <sup>G</sup>	Din	nensions <sup>c</sup> Inches (mm)	)	Weight Lbs. (kg)
	903	SPRE 06 415	6	3	5	Length	Width	Height <sup>F</sup>	118 (54)
						11.66 (296)	6.94 (177)	17.55 (446)	, ,

## **ELECTRICAL SPECIFICATIONS**

Cranking Performance		Capacity	<sup>A</sup> Minutes	Capacity <sup>B</sup> Amp-Hours			rs (AH) Energy (kWh		Energy (kWh)	Internal Resistance (mΩ)	Short Circuit Current (amps)		
C.C.A. <sup>D</sup> @ 0°F (- 18°C)	C.A. <sup>E</sup> @ 32°F (0°C)	@ 25 Amps	@ 75 Amps	2-Hr	5-Hr	10-Hr	20-Hr	48-Hr	72-Hr	100-Hr	100-Hr	-	_
_	_					346	377	401	410	415	2.50		

## **CHARGING INSTRUCTIONS**

	Charger Voltage Settin	gs (at 77°F/25°C)		
System Voltage	6V	12V	24V	48V
Maximum Charge Current (% of C <sub>20</sub> Rate)*		13	3 %	
Maximum Absorption Phase Time (hours)			4	
Absorption Voltage**	7.35	14.70	29.40	58.80
Float Charge	6.75	13.50	27.00	54.00
Equalize Charge	8.10	16.20	32.40	64.80

Do not install or charge batteries in a sealed or non-ventilated compartment. Constant under or overcharging will damage the battery and shorten its life as with any battery.

















<sup>\*</sup> If Charging time is Limited contact Trojan Technical Support for Assistance

<sup>\*\*</sup> In cases where controller has a bulk voltaje setting, use absorption voltaje setting above

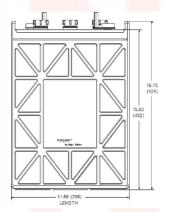
#### **CHARGING TEMPERATURE COMPENSATION**

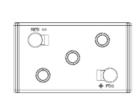
Add	Subtract
0.005 volt per cell for every 1°C below 25°C 0.0028 volt per cell for every 1°F below 77°F	0.005 volt per cell for every 1°C above 25°C 0.0028 volt per cell for every 1°F above 77°F
0.0028 Voit per central every 1 F below 77 F	0.0028 Voit per cention every 1 Pabove 77 P

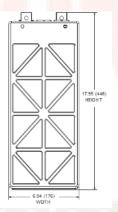
#### **OPERATIONAL DATA**

Operating Temperature	Self Discharge
-4°F to 122°F (-20°C to 50°C) At temperatures below 32°F (0°C)	Less than 3% per month depending on storage temperature conditions
maintain a state of charge greater than 60%	

#### **BATTERY DIMENSIONS**







#### **STATE OF CHARGE** MEASURE OF OPEN-CIRCUIT VOLTAGE

Percentage Charge	Specific Gravity	Cell	6 Volt
100	1.277	2.122	6.37
90	1.258	2.103	6.31
80	1.238	2.083	6.25
70	1.217	2.062	6.19
60	1.195	2.040	6.12
50	1.172	2.017	6.05
40	1.148	1.993	5.98
30	1.124	1.969	5.91
20	1.098	1.943	5.83
10	1.073	1.918	5.75

#### TERMINAL CONFIGURATION

5 LT	L-Terminal
(in	Terminal Height Inches (mm) 1.72 (44)
3	<b>Torque Values in-lb (Nm)</b> 95 – 105 (11 – 12)
	Bolt 5/16" - 18

#### **EXPECTED LIFE VS. TEMPERATURE**

**AUTHORIZED DEALER** 

Chemical reactions internal to the battery are driven by voltage and temperature. The higher the battery temperature, the faster chemical reactions will occur. While higher temperatures can provide improved discharge performance the increased rate of chemical reactions will result in a corresponding loss of battery life. As a rule of thumb, for every 10°C increase in temperature the reaction rate doubles. Thus, a month of operation at 35°C is equivalent in battery life to two months at 25°C. Heat is an enemy of all lead acid batteries, FLA, AGM and gel alike and even small increases in temperature will have a major influence on battery life.

#### The amount of amp-hours (Ah) a battery can deliver when discharged at a constant rate at 86°F (30°C) for all rates and maintain

oltage above 1.75 V/cell. Capacities are based on peak perform ions may vary depending on type of handle or terminal. Batteries should be mounted with 0.5 in





Deep-cycle batteries used in off-grid and unstable grid applications are heavily cycled at partial state of charge (PSOC). Operating at PSOC on a regular basis can quickly diminish the overall life of a battery, which results in frequent and costly battery replacements.

To address the impact of PSOC on deep-cycle batteries in renewable energy (RE), inverter backup and telecom applications, Trojan Battery has now included Smart Carbon™ as a standard feature in its Industrial and Premium flooded battery lines.











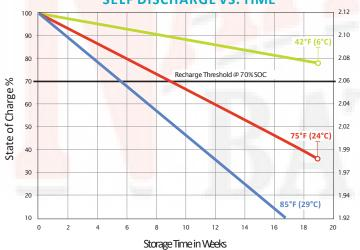
Height taken from bottom of the battery to the highest point on the battery. Heights may vary depending on type of termina

A boost charge should be performed every 6 months when batteries are in stora Weight may vary.

## PERCENT CAPACITY VS. TEMPERATURE



### **SELF DISCHARGE VS. TIME\***

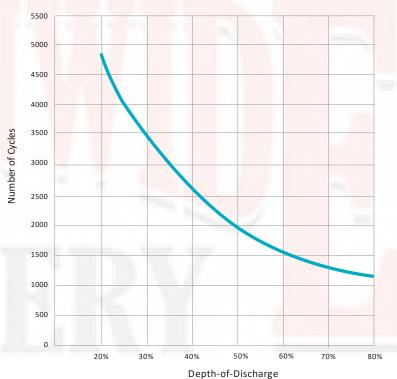


## \*PERIODIC CHARGE

## **FREQUENCY**

Provide a periodic freshening charge to maintain a SOC greater than the threshold of 70%.

## **DOD VS CYCLE LIFE IN A STATIONARY APPLICATION**











Open Circuit Voltage Per Cell







