

PSk2-25 CS-G100-40/2

Solar Surface Pump System

System Overview

Head max. 40 m Flow rate max. 166 m³/h

Technical Data

Controller PSk2-25

- High efficiency solar pump controller
- Hybrid power (solar / grid / generator) support with LORENTZ SmartSolution
- Inputs for water meter, pressure sensors, digital switches
- Simple configuration with LORENTZ PumpScanner Android™App
- Onboard data logging and system monitoring
- Inbuilt applications for constant pressure, constant flow and daily amount
- Integrated Sun Sensor
- Active temperature management
- Integrated MPPT (Maximum Power Point Tracking)

 Power
 max. 25 kW

 Input voltage
 max. 850 V

 Optimum Vmp**
 > 575 V

 Motor current
 max. 40 A

 Efficiency
 max. 98 %

 Ambient temp.
 -30...50 °C

 Enclosure class
 IP54

Motor AC DRIVE CS-G 18.5kW

- Highly efficient 3-phase AC motor
- Frequency: 25...51 Hz

Efficiency max. 84 %

Motor speed 1,400...2,905 rpm

Power factor 0.87

Insulation class F

Enclosure class IPX4

Pump End PE CS-G100-40/2

- Premium materials
- Centrifugal pump

Efficiency max. 78 %



Water temperature max. 90 °C****
Suction head acc. to COMPASS sizing

Standards



2006/42/EC, 2004/108/EC, 2006/95/EC

IEC/EN 61702:1995, IEC/EN 62253 Ed.1

The logos shown reflect the approvals that have been granted for this product family. Products are ordered and supplied with the approvals specific to the market requirements.

**Vmp: MPP-voltage under Standard Test Conditions (STC): 1000 W/m² solar irradiance, 25 °C cell temperature

****Special solutions available for >90 °C, please consult your distributor



BERNT LORENTZ GmbH



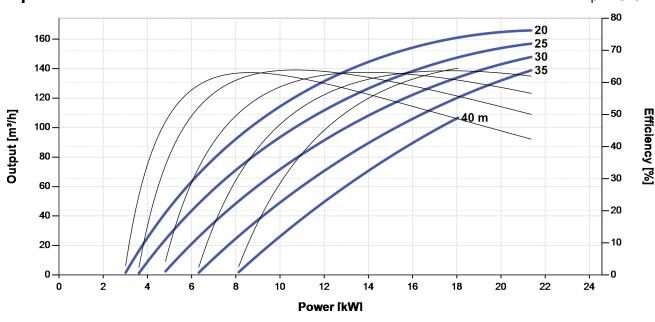


PSk2-25 CS-G100-40/2

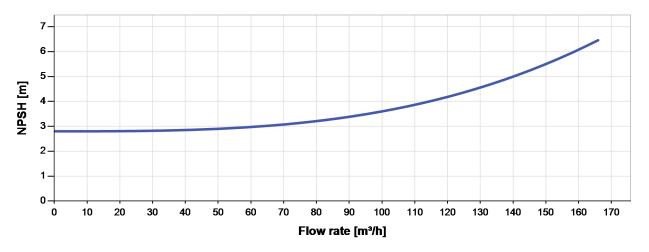
Solar Surface Pump System







NPSH



The NPSH (Net Positive Suction Head) is NOT the operating suction head. To calculate the operating suction head please refer to the installation manual.

 ${}^{\star}\text{Vmp: MPP-voltage under Standard Test Conditions (STC): 1000 W/m}{}^{2}\,\text{solar irradiance, 25 °C cell temperature}$







PSk2-25 CS-G100-40/2

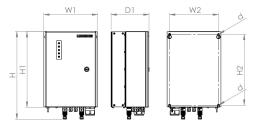
Solar Surface Pump System

Dimensions and Weights

Controller

H = 500 mmH1 = 450 mmH2 = 421 mmW1 = 320 mm W2 = 290 mm D = 9.0 mm

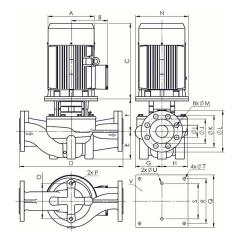
D1 = 226 mm



Pump Unit

A = 350 mm B = 265 mmC = 550 mmD = 550 mmE = 140 mmF = 270 mmG = 181 mmH = 152 mmI = 100 mm J = 156 mmK = 180 mmL = 220 mmM = 18 mmN = 350 mmO = 230 mm P = M16 Q = 340 mm

R = 290 mmS = 230 mmT = 19 mmU = 18 mmV = 35 mm



Net weight Controller 18 kg Pump Unit 224 kg Motor 134 kg Pump End 90 kg